



MPN

NORMAL PRIMING MAGNETIC DRIVE CENTRIFUGAL PUMPS PVDF OR PP



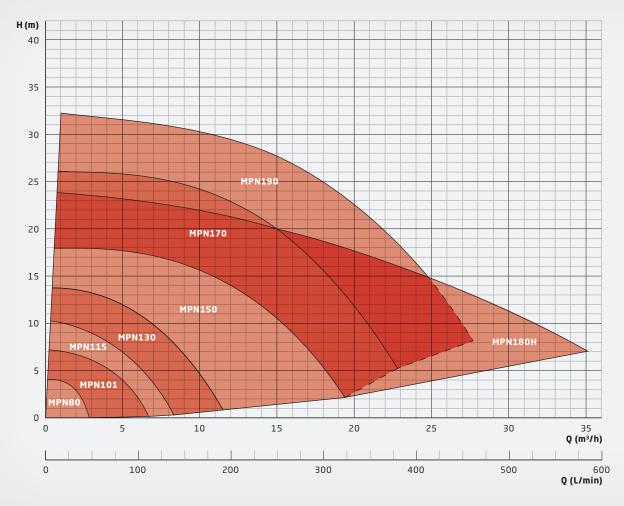
Housing and impeller materials: PVDF, PP

Elastomers: EPDM, FKM (e.g. Viton®), FEP, FFKM (e.g. Kalrez®)

Bushing materials: PTFE-GF, Al₂O₃-ceramics, SiC (silicon carbide), graphite carbon

The MPN series is one of the most proven plastic magnetic drive pumps in the industry. Having been continuously improved over the decades, there are some ten thousand MPN pumps in use worldwide. The MPN series features a contact- and abrasion-free magnetic drive system, so that no mechanical seal is required to seal the pump.

PERFORMANCE CHART





Advantages:

- + Hermetically sealed and absolutely leak-free (no mechanical seal)
- + Particularly suited for toxic, environmentally harmful and corrosive media
- + Runs in partial dry run conditions due to large diameter slide bearings

Solid particles up to 3 mm in size and 10% volume are allowed. The maximum viscosity is $150\,\text{mPas}$; the maximum allowed temperature is $95\,^\circ\text{C}$. All sizes are also available in ATEX-certified versions under the name MPN-EX for ATEX zones 1 and 2.



DESCRIPTION

Characteristics

Chemical-resistant, single-stage, magnetic drive centrifugal pump

Features

- · Hermetically sealed and absolutely leak-free (no mechanical seal)
- · Powerful magnetic drive with neodymium magnets
- · Practically maintenance-free in normal operation due to extra-large slide bearings
- \cdot Runs in partial dry run conditions due to large diameter PTFE slide bearings
- design without impeller shaft
- · All wet parts made of high-quality, corrosion-resistant plastics (PVDF or PP)
- · Threaded connections (ISO 228-1) as standard
- · Optionally available with flanges (from size 130)
- · Universally applicable, low-noise and compact close-coupled design
- · Approved for use in explosive atmospheres ATEX zones 1 and 2
- \cdot Optionally available with housing parts made of conductive plastic with approval for ATEX zone 1
- · Corrosion-resistant paint finish
- · All stainless steel screws in 1.4571 (316Ti)
- · FDA-certified materials (PVDF versions)

Fields of application

Delivery of acids, bases, lye or other corrosive, harmful or toxic liquids in such applications, where even small leakages are not acceptable and a hermetically sealed pump is required.

Delivery of highly pure and sensitive liquids, where contamination must absolutely be avoided.

For example in the following applications:

- · Plating and surface coating
- · Semiconductor technology and solar cell production
- · PCB and electronics manufacturing
- · Wastewater and fresh water treatment
- · Laboratory equipment and medical technology,
- · Emission controls and gas scrubbers
- · Battery production and energy storage
- · High-purity applications, demineralized water, ultrapure water



TYPES

Characteristics

- · Pump housing / wet end: PVDF, PP
- · Elastomers: FKM, EPDM, FEP, FFKM
- · Material of slide bearings: PTFE/Al₂O₃, SiC/SiC

Standard motors (available from stock)

- \cdot Three-phase motors: D230/Y400 V-3ph @ 50 Hz, D277/Y480 V-3ph @ 60 Hz, IP 55, Ins.-Cl. F, also with PTC
- · All motors from 0.75 kW have energy efficiency class IE3
- · Single-phase motors (up to 1.1 kW: 230 V-1ph, 50 / 60 Hz, IP 55, Isol.-KI. F)
- · ATEX-certified motors (temperature rating T3)

Special motors

(available on request, for example)

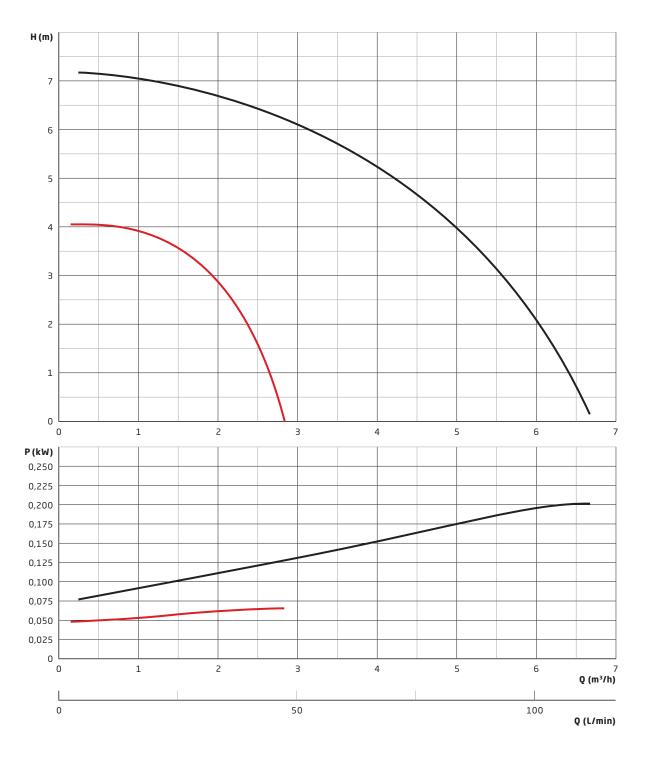
- · Special voltages and frequencies
- · ATEX-certified motors (temperature rating T4)
- · Three-phase motors with integrated drive / frequency converter
- · Four-pole motors with 1450 rpm @ 50 Hz / 1650 rpm @ 60 Hz
- · UL- and CSA-certified motors
- · Special types of protection, e.g. IP 65
- · Special insulation classes, e.g. tropical insulation
- · Multi-voltage, e.g. D220-290/Y380-500 V, 50 Hz; D220-332/Y380-575 V, 60 Hz
- · Direct-current motors (DC or BLDC)

Operating conditions

- · Max. flow rate: up to 35 m³/h
- · Max. delivery head: up to 32 m
- · Liquid temperature: -5 to 95 °C (PVDF), resp. 0 to 80 °C (PP)
- · Ambient temperature: -10 to 40 °C, higher temperatures on request
- · Pumps can be adapted to high-density liquids (up to 2.0)
- · Depending on operating conditions and pump model, MPN pumps can run dry for certain amounts of time up to several hours

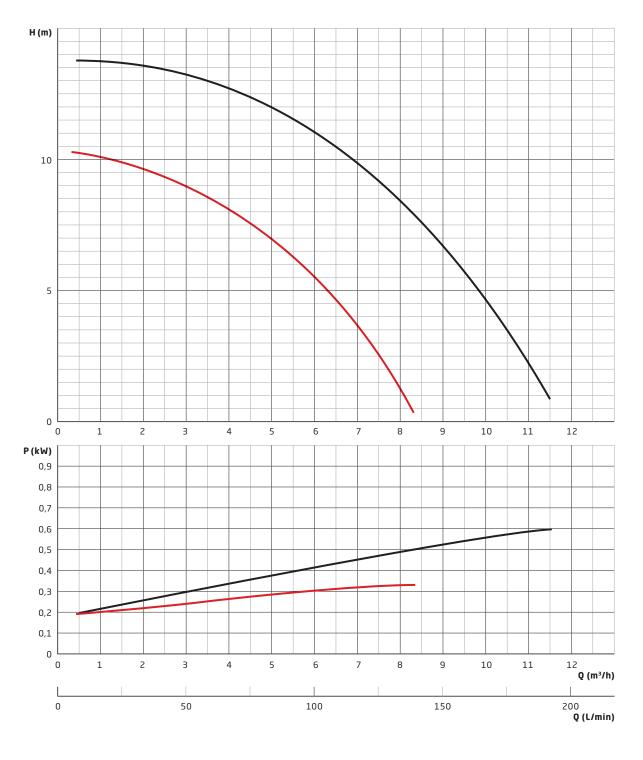


CHARACTERISTIC LINE MPN 80 (0.18kw) / MPN 101 (0.18kw)



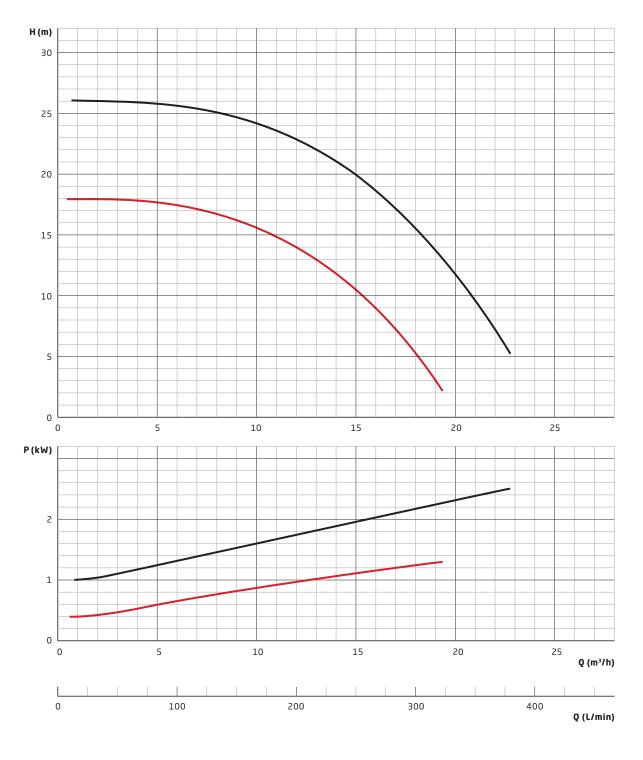


CHARACTERISTIC LINE MPN 115 (0.25 kw) / MPN 130 (0.55 kw)



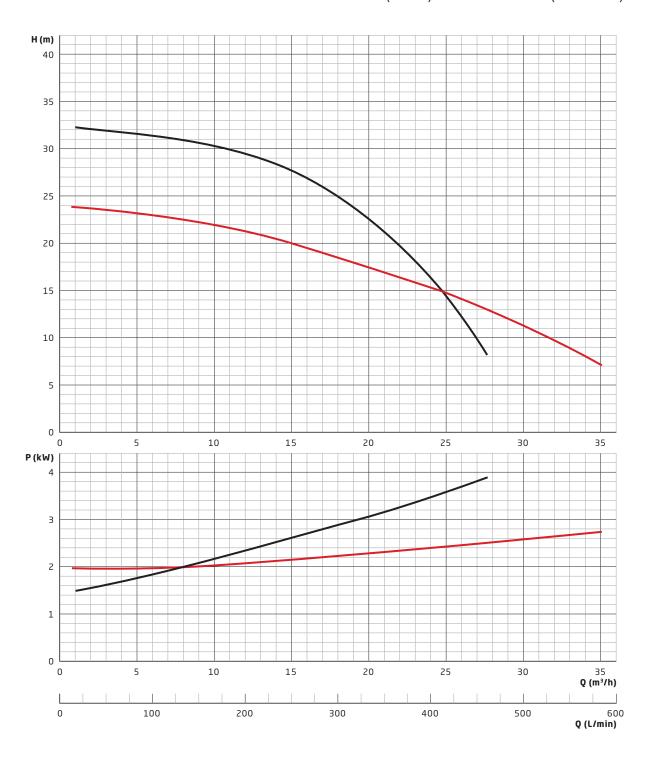


CHARACTERISTIC LINE MPN 150 (1.1 kw) / MPN 170 (2.2 kw)



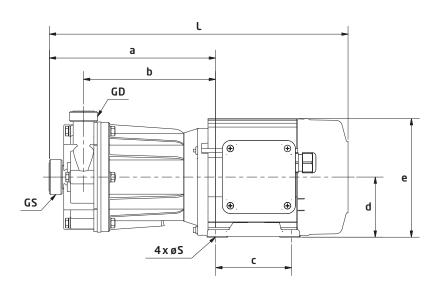


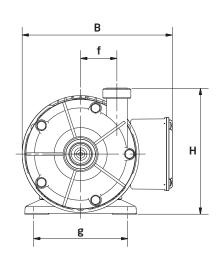
CHARACTERISTIC LINE MPN 180H (3.0 kW) / MPN 190 (3.0/4.0 kW)





DIMENSIONS





	GS		GD													
Тур	thread	DN	thread	DN	L (mm)	B (mm)	H (mm)	S (mm)	a (mm)	b (mm)	c (mm)	d (mm)	e (mm)	f (mm)	g (mm)	weights (kg)
80	G³/4"	10	G³/4"	10	281	151	108	6	157	122	71	56	112	25	90	4
101	G1"	15	G1"	15	285	151	118	6	161	127	71	56	112	31	90	4
115	G1"	15	G1"	15	308	165	134	7	184	147	80	63	126	37	100	5
130	G11/4"	20	G1"	15	355	179	149	7	197	157	90	71	141	43	112	8
150	G1¹/₂"	25	G11/4"	20	438	196	171	10	230	182	100	80	159	47	125	18
170	G2"	32	G11/2"	25	536	212	191	10	278	225	125	90	178	59	140	28
180H	G2³/₄"	50	G21/4"	40	579	221	223	12	301	240	140	100	197	60	160	39
190	G2"	32	G11/2"	25	572	220	211	12	294	236	140	100	197	66	160	38

FITTINGS

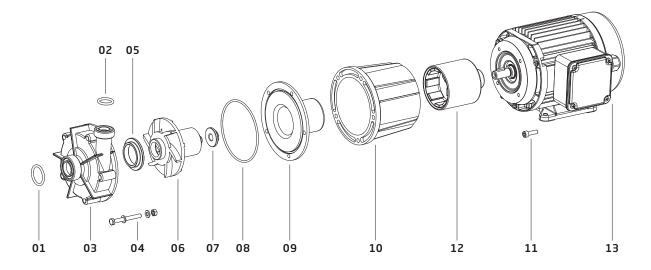
SCHMITT offers an extensive range of fittings to facilitate the installation of the pump into your system:

- · flange adaptors
- $\cdot \ \text{hose connectors}$
- · welding connectors for stainless steel pipes
- · reducers

- · NPT threaded adaptors
- \cdot inlet strainers for vertical pumps
- · extension pipes for vertical pumps



SPARE PARTS LIST



Position	Description	Available materials				
01	O-ring (inlet port)	FKM, EPDM, FEP, FFKM				
02	O-ring (outlet port)	FKM, EPDM, FEP, FFKM				
03	Pump housing incl. slide bearing ring	Housing: PVDF, PP Ring: Ceramics Al₂O₃, SiC				
04	Hexagon bolt, washer, nut	V4A (1.4571)				
05	Front bearing	PTFE, SiC				
06	Impeller	PVDF, PP				
07	Back bearing	PTFE, SiC				
08	Housing seal	FKM, EPDM, FEP, FFKM				
09	Backplate incl. slide bearing ring	Housing: PVDF, PP Ring: Ceramics Al ₂ O ₃ , SiC				
10	Flange	PP, aluminium				
11	Cylinder bolt	V4A (1.4571)				
12	Drive magnet					
13	Motor					



SCHMITT-Kreiselpumpen GmbH & Co. KG

Einsteinstraße 33

76275 Ettlingen, Germany

Fax: +49 7243 5453-22

E-mail: sales@schmitt-pumpen.de

Direct line:

Telephone: +49 7243 5453-0

www.schmitt-pumpen.de

We reserve the right to make changes to the technical information contained in this brochure without prior notice. All data is without obligation and non-binding.

Last update: 01/2020