

Product Catalogue 2018 Industrial Pumps & Metering Systems






TABLE OF CONTENTS

Applications	4
Pump Packages	5
Drum Pump Motors	9
Pump Tubes (PPS, PP CPVC, PHT, PVDF)	11
Performance Curves for Centrifugal Pumps	16
Pump Tubes (SS, AL)	17
Motor & Tube Assembly Details	19
SP-MINI Series	20
SPE Barrel Mixers	21
Hand Pumps	22
Accessories For Centrifugal Pumps	23
Heating Jackets (AtEx incl.) for 200 ltr. drums and 1000 ltr. IBC	25
Progressive Cavity Pumps and Lifting Device Systems SP-700SR Progressive Cavity Series SP-700DD Progressive Cavity Series	27 28 29 31
Lifting Device Systems for Drum Pumps and Motors Motors for SP-700DD Pumps	32
Accessories for Progressive Cavity Pumps	33
Metering Systems	34
Batch Control System – ELECTRIC (Low Viscosity)	35
Batch Control System – ELECTRIC (High Viscosity)	36
Batch Control System – AIR (Low Viscosity)	37
Batch Control System – AIR (High Viscosity)	38
Turbine Flow Meters	39
Oval Gear Flow Meters	40
PlusAir- the brand of air-operated double diaphragm (AODD) pumps	41
Systems	42
Pure Pump	43



MARKETS SERVED





CHEMICAL PACKAGING



PLATING



SEMI-CONDUCTOR





PHARMACEUTICAL



AGRICULTURE





APPLICATIONS





Drums & Barrels

Laboratory

Large Storage Vessels





IBCs



Pump Packages



Pump Package SPEK-PPS, A,B,C | Water Treatment Chemicals

Engineered to transfer corrosive chemicals associated with the Water Treatment Industry. Common applications include: Corrosion inhibitors and water additives.

Motor Type	SPE-250B			
Pump Assembly	PPS			
Pump Length	27" (700 mm), 39" (1000 mm) or	47" (1200 mm)		
Hose	1,5 m I.D. ¾" x O.D 1" (25 mm) PVC			
Dispensing Nozzle	³ / ₄ ", Polypropylene	Part Number	Voltage	Pump Length
	(Viton [®] or EPDM o-ring)	SPEK-PPS-27	220-240V	27" (700 mm)
Max. Flow Rate	38 LPM based on water	SPFK-PPS-39	220-240V	39" (1000 mm)
Max. Viscosity	200 cps (mPas)			()
Max. Temperature	55° C	5PEK-PP5-4/	220-2400	47" (1200 mm)

Marning: Not suitable for pumping flammable or combustible liquids.



Pump Package 1 | Water Treatment Chemicals

Engineered to transfer corrosive chemicals associated with the Water Treatment industry. Common applications include: Sodium Hypochlorite, Potassium Hydroxide and Sodium Bromide.

Motor Type	SP-280P-2-V			
Pump Assembly	CPVC			
Pump Length	39" (1000 mm) or 47" (1200 mm)			
Hose	1,8 m, I.D. 1" (25 mm) PVC			
Dispensing Nozzle	1" (25 mm), Polypropylene (Viton [®] or EPDM o-ring)			
Barrel Adapter	Polypropylene			
Storage Bracket	Steel	Part Number	Voltage	Pump Length
Max. Flow Rate	57 LPM based on water			
Max. Viscosity	1500 cps (mPas)	9431	220-240V	39" (1000 mm)
Max. Temperature	88°C	9433	220-240V	47" (1200 mm)

Marning: Not suitable for pumping flammable or combustible liquids.



Pump Package 2 | Acids & Alkalis

Engineered to transfer corrosive liquids. Common applications include: Hydrochloric Acid, Nitric Acid (20%), Acetic Acid and Sulfuric Acid.

Motor Type	SP-280P-2-V			
Pump Assembly	Polypropylene			
Pump Length	39" (1000 mm) or 47" (1200 mm)			
Hose	1,8 m, I.D. 1" (25 mm) PVC			
Dispensing Nozzle	1" (25 mm), Polypropylene (Viton	[®] or EPDM o-rii	ng)	
Barrel Adapter	Polypropylene			
Storage Bracket	Steel	Part Number	Voltage	Pump Length
Max. Flow Rate	57 LPM based on water	9401	220-240V	39" (1000 mm)
Max. Viscosity	1500 cps (mPas)			
Max. Temperature	55°C	9403	220-240V	47" (1200 mm)

Warning: Not suitable for pumping flammable or combustible liquids.



Pump Packages Continued



Pump Package 3 | Concentrated Acids & Alkalis

Engineered to transfer very concentrated and extremely aggressive liquids. Common applications include: Sulfuric Acid 66 Baumé, Propionic Acid, Concentrated Nitric (98%) and Hydrofluoric Acid.

Motor Type Pump Assembly Pump Length Hose Dispensing Nozzle	SP-ENC-2-V (A) or SPE-450V (B) PVDF (Kynar®) 39" (1000 mm) or 47" (1200 mm) 1,8 m, I.D. 1" (25 mm) AtEx/Chemi 1" (25 mm), PVDF (Viton® or EPDM			
Barrel Adapter	Polypropylene	Part Number	Voltage	Pump Length
Storage Bracket	Steel	9421A	220-240V	39" (1000 mm)
Max. Flow Rate	66 LPM based on water	9421B	450V	39" (1000 mm)
Max. Pressure Max. Viscosity	10,6 m 1500 cps (mPas)	9423A	220-240V	47" (1200 mm)
Max. Temperature	80°C	9423B	450V	47" (1200 mm)
A Warning: Not suitable	for numping flammable or combustible liv	nuide		

A Warning: Not suitable for pumping flammable or combustible liquids.

Pump Package 4 | Acids & Alkalis Measurement

Unique design allows users to safely measure and transfer corrosive liquids. Common applications include: Hydrochloric Acid, Nitric Acid (20%), Acetic Acid and Sulfuric Acid.

Motor Type	SP-280P-2-V			
Pump Assembly	Polypropylene			
Pump Length	39" (1000 mm) or 47" (1200 mm)			
Hose	1,8 m, I.D. 1" (25 mm) PVC			
Dispensing Nozzle	1" (25 mm), Polypropylene (Vitor	n® or EPDM o-ri	ng)	
Flow Meter	Digital / Polypropylene			
Barrel Adapter	Polypropylene			
Storage Bracket	Steel			
Max. Flow Rate	51 LPM based on water	Part Number	Voltage	Pump Length
Max. Pressure	10,6 m	9501A	220-240V	39" (1000 mm)
Max. Viscosity Max. Temperature	300 cps (mPas) 55° C	9503A	220-240V	47" (1200 mm)

A Warning: Not suitable for pumping flammable or combustible liquids.



Pump Package 5 | Concentrated Acids & Alkalis Measurement

Unique design allows operators to safely measure and transfer concentrated and very aggressive liquids. Common applications include: Sulfuric Acid 66 Baumé, Propionic Acid, Concentrated Nitric (98%) and Hydrofluoric Acid.

Motor Type	SP-ENC-2-V (B) or SPE-450V (C)		
Pump Assembly	PVDF (Kynar®)			
Pump Length	39" (1000 mm) or 47" (1200 mm)			
Hose	1,8 m, I.D. 1" (25 mm) AtEx/Cher	nmical Hose		
Dispensing Nozzle	1" (25 mm), PVDF (Viton [®] or EPDM o-ring)			
Flow Meter	Digital / PVDF	Part Number	Voltage	Pump Length
Barrel Adapter	Polypropylene			· ·
Storage Bracket	Steel	9511B	220-240V	39" (1000 mm)
Max. Flow Rate	61 LPM based on water	9511C	220-240V	39" (1000 mm)
	(SP-ENC-2-V)	9513B	220-240V	47" (1200 mm)
Max. Viscosity	300 cps (mPas)	9513C	220-240V	47" (1200 mm)
Max. Temperature	80° C			

A Warning: Not suitable for pumping flammable or combustible liquids.



Pump Packages available in 110/120V versions on request.

Pump Packages Continued



Pump Package 6 | Mineral Acids

Engineered to transfer mineral acids and suitable chemicals. Applications include: Nitric Acid (<60%) and Citric Acid.

Motor Type	SP-280P-2-V
Pump Assembly	Stainless Steel 316
Pump Length	39" (1000 mm) or 47" (1200 mm)
Hose	1,8 m, I.D. 1" (25 mm) PVC
Dispensing Nozzle	1" (25 mm), SS316
Barrel Adapter	Stainless Steel
Storage Bracket	Steel
Max. Flow Rate	79 LPM based on water
Max. Viscosity	1500 cps (mPas)
Max. Temperature	80° C

Part Number	Voltage	Pump Length
9715	220-240V	39" (1000 mm)
9717	220-240V	47" (1200 mm)

Pump Package 6 with ALU Nozzle			
Part Number Voltage Pump Length			
9415-A	220-240V	39" (1000 mm)	
9417-A	220-240V	47" (1200 mm)	

A Warning: Not suitable for pumping flammable or combustible liquids.



Pump Package 7 | Non-corrosive Liquids and Light Oils

Standard Pumps Aluminum Pump Package is designed to transfer non-corrosive liquids such as machining lubricants, hydraulic fluid, motor oil, anti-freeze and light oils from barrels and tote tanks. This package has been engineered to be light weight and portable while still maintaining a robust quality and high rate of flow.

Motor Type Pump Assembly	SP-280P-2-V Aluminium			
Pump Length	39" (1000 mm) or 47" (1200 mm))		
Hose	1,8 m I.D. ¾" x O.D 1" (25 mm) I	PVC		
Dispensing Nozzle	1" (25 mm), Aluminium			
Barrel Adapter	Stainless Steel depending on liq	uid		
Storage Bracket	Steel	Part Number	Voltage	Pump Length
Max. Flow Rate Max. Viscosity	83 LPM based on water 1500 cps (mPas)	9761	220-240V	39" (1000 mm)
Max. Temperature	80°C	9763	220-240V	47" (1200 mm)

A Warning: Not suitable for pumping flammable or combustible liquids.



Pump Package 8 | AtEx Pump Package

Standard Pumps Explosion Proof Drum Pump (AIR) is designed safely transfer highly flammable/ combustible liquids and meets the stringent safety requirements of the Chemical Processing Industry. Common applications include: Alcohol, Isopropyl Ether, Aqueous Ammonia, Xylene, Gasoline, Solvents, Petroleum Products and Toluene.

Motor Type	SP-A1			
Pump Assembly	Stainless Steel 316			
Pump Length	39" (1000 mm) or 47" (1200 mm))		
Hose	1,8 m, I.D. 1" (25 mm) AtEx/Chemical Hose			
Dispensing Nozzle	1" (25 mm), Stainless Steel 316			
Barrel Adapter	Stainless Steel			
Storage Bracket	Steel			
Max. Flow Rate	64 LPM based on water	Part Number	Output	
Max. Viscosity	750 cps (mPas)	9904	370W	
Max. Temperature	AtEx: 40°C (non-AtEx Application: 80°C)	9906	370W	



Note: For AtEx directive and classification see product information.

 $\underline{\Lambda}$ Warning: Not suitable for pumping flammable or combustible liquids.

Pump Packages available in 110/120V versions on request.

Pump Length

39" (1000 mm)

47" (1200 mm)

Pump Packages Continued



Pump Package 9 | Flammable & Combustible Liquids

Explosion Proof Drum Pump is a safe solution for transferring highly flammable/combustible liquids and meets the stringent safety requirements of the Chemical Processing Industry. Applications include: Alcohol, Isopropyl Ether, Gasoline, Solvents, Aqueous Ammonia, Petroleum Products, Xylene, Toluene.

Motor Type Pump Assembly Pump Length Hose Dispensing Nozzle Barrel Adapter Storage Bracket Max. Flow Rate Max. Viscosity Max. Temperature

zle	SP-420EX (IP 54) Stainless Steel 316 39" (1000 mm) or 47" (1200 mm) 1,8 m, I.D. 1" (25 mm) AtEx/Cher 1" (25 mm) SS316 Stainless Steel Steel	
	68 LPM based on water	Part Numb
	750 cps (mPas) AtFx: 40°C	9911
re	(non-AtEx Application: 80°C)	9913

Part Number	Voltage	Pump Length
9911	220-240V	39" (1000 mm)
9913	220-240V	47" (1200 mm)

Note: For AtEx directive and classification see product information.

Pump Package SPEK-ALU-ATEX | Non-corrosive Liquids and Light Oils

Standard Pumps Explosion Proof Drum Pump is designed safely transfer highly flammable/ combustible liquids and meets the stringent safety requirements of the Chemical Processing Industry. Common applications include: Alcohol, Isopropyl Ether, Gasoline, Solvents, Aqueous Ammonia and Petroleum products.

Motor Type	SP-420EX (IP54)							
Pump Assembly	Aluminium	Aluminium						
Pump Length	39" (1000 mm) or 47" (1200 mm)							
Hose	1,8 m, I.D. 1" (25 mm) AtEx/Chei	1,8 m, I.D. 1" (25 mm) AtEx/Chemical Hose						
Dispensing Nozzle	1" (25 mm), Aluminium							
Barrel Adapter	Aluminium							
Storage Bracket	Stainless Steel							
Max. Flow Rate	83 LPM based on water	Part Number	Voltage	Pump Length				
Max. Pressure	10,6 m	SPEK-ALU-	220-2401/	39" (1000 mm)				
Max. Viscosity	750 cps (mPas)	ATEX-39	220-2400	55 (1000 mm)				
Max. Temperature	AtEx: 40°C (non-AtEx Application: 80°C)	SPEK-ALU- ATEX-47	220-240V	47" (1200 mm)				

Note: For AtEx directive and classification see product information.

Pump Package SPEK-ALU-ATEX-AIR | Non-corrosive Liquids and Light Oils

Standard Pumps Proof Drum Pump (AIR) is designed safely transfer highly flammable/ combustible liquids and meets the stringent safety requirements of the Chemical Processing Industry. Common applications include: Alcohol, Isopropyl Ether, Gasoline, Solvents, Aqueous Ammonia and Petroleum products.

Motor Type Pump Assembly Pump Length Hose	SP-A1 Aluminium 39" (1000 mm) or 47" (1200 mm) 1,8 m, I.D. 1" (25 mm) AtEx/Chemical Hose					
Dispensing Nozzle	1" (25 mm), Aluminium					
Barrel Adapter	Aluminium	Part Number	Output	Pump Length		
Storage Bracket Max. Flow Rate	Stainless Steel 83 LPM based on water	SPEK-ALU- ATEX-AIR-39	370W	39" (1000 mm)		
Max. Pressure Max. Viscosity	10,6 m 450 cps (mPas)	SPEK-ALU- ATEX-AIR-47	370W	47" (1200 mm)		
Max. Temperature	AtEx: 40°C (non-AtEx Application: 80°C)					

Note: For AtEx directive and classification see product information. Pump packages available in 110/120V versions on request.







Drum Pump Motors



SPE-12V/24V Series

Part Number	Enclosure	Power	Watt	V.S.D	Gross WT		
SPE-12VA	Open Drip Proof (IP44) 12V DC PLUG	150	No	2,3 kg		
SPE-24VA	Open Drip Proof (IP44) 24V DC PLUG	150	No	2,3 kg		
Battery plugs: Onl	Battery plugs: Only on request Note: V.S.D. = Variable Speed Drive.						
SPE-250 B					CE		
Part Number	Enclosure	Power	Watt	V.S.D	Gross WT		



					-	-
Part Number	Enclosure	Power	Watt	V.S.D	Gross WT	
SPE-250B	Open Drip Proof (IP44)	230V/50-60Hz	250 Note: V.S.[No D. = Variab	2,3 kg le Speed Drive.	

Marning: Not suitable for pumping flammable or combustible liquids.

SPE-450 Series



Part Number	Enclosure	Power	Watt	V.S.D	Gross WT
SPE-450	TEFC (IP54)	230V/50-60Hz	450	No	3,3 kg
SPE-450V	TEFC (IP54)	230V/50-60Hz	450	Yes	3,3 kg

Note: V.S.D. = Variable Speed Drive.

Marning: Not suitable for pumping flammable or combustible liquids.

SP-280P Series

Part Number	Enclosure	Power	Watt	V.S.D	LVR	Gross WT
SP-280P-2	Open Drip Proof (IP44)	230-240V/50-60Hz	825	No	Yes	4,0 kg
SP-280P-2-V	Open Drip Proof (IP44)	230-240V/50-60Hz	825	Yes	Yes	4,0 kg
Note: Pump Motors available in 110/120V on request.						Speed Drive. Release.

Marning: Not suitable for pumping flammable or combustible liquids.



SP-ENC Series

Part Number	Enclosure	Power	Watt	V.S.D	LVR	Gross WT
SP-ENC-2	TEFC (IP54)	230-240V/50-60Hz	825	No	Yes	5,7 kg
SP-ENC-2-V	TEFC (IP54)	230-240V/50-60Hz	825	Yes	Yes	5,7 kg

Marning: Not suitable for pumping flammable or combustible liquids.

Note: Pump Motors available in 110/120V on request.

Note: V.S.D. = Variable Speed Drive. Note: LVR= Low Voltage Release.





CE

CE



SPE-950 Series

Part Number	Enclosure	Power	Watt	V.S.D	Gross WT
SPE-950	TEFC (IP54)	230V/50-60Hz	950	No	3,3 kg
SPE-950V	TEFC (IP54)	230V/50-60Hz	950	Yes	3,3 kg

A Warning: Not suitable for pumping flammable or combustible liquids.

Note: V.S.D. = Variable Speed Drive

CE

CE

SP-420EX



Part Number	Enclosure	Power	Watt	V.S.D	LVR	Gross WT		
SP-420EX	Explosion Proof	220-240V/1/50-60Hz	600	No	Yes	7,7 kg		
Note: Explosion proof motor regulations require that motors shall be returned to the manufacturer for repair. Note: V.S.D. = Variable Speed Drive Note: LVR = Low Voltage Release								

A See warning at bottom of page.



SP-440EX

١

Part Number	Enclosure	Power	Watt	V.S.D	LVR	Gross WT
SP-440EX	Explosion Proof	220-240V/1/50-60Hz	1000	Yes	Yes	6,8 kg
RPM (min-max) 10	000-12.000.					
Atex II 2G Ex d ib	IIB T5 Gb					
Note: Explosion pr	roof motor regulations r	equire that motors shall be	e returnec	l to the n	nanufac	turer for repair.
			Note: \	/.S.D. = \	/ariable	Speed Drive
A See warning at bottom of page.				_VR = Lo	w Volta	ge Release

SP-A1

Part Number	Consumption	Max. Inlet Pressure	Output	Gross WT
SP-A1	22 CFM @ 90 psi 10.4 L/sec @ 6,2 bar	100 psi 6,8 bar	1∕2 HP 370W	1,2 kg

A See warning at bottom of page.

SP-A2 Series

Part Number	Consumption	Max. Inlet Pressure	Output	Gross WT
SP-A2	28 CFM @ 90 psi 13.2 L/sec @ 6,2 bar	100 psi 6,8 bar	³ ⁄4 HP 560W	1,5 kg
SP-A2TL (trigger lock)	28 CFM @ 90 psi 13.2 L/sec @ 6,2 bar	100 psi 6,8 bar	³ ⁄4 HP 560W	1,5 kg

A Warning: Not suitable for pumping flammable or combustible liquids.

Note: Pump Motors available in 110/120V on request.

▲ Warning: Pumping of flammables or combustible liquids can generate a static electric discharge, causing fire or explosion resulting in injury or death. Read and understand operating instructions before starting this unit. Follow all federal, state and local safety codes including NFPA 30 - NFPA77. Prior to connecting to air supply, install bond and ground wires and check continuity of each wire. A meter reading of one ohm or less is required for safe liquid transfer. Use only metallic drum, receiving vessel and metallic pump when pumping flammables. Air motors are not recognized under any current Underwriter's Laboratory listing program. Consult a qualified engineer for suitability for use in a hazardous area or on flammables.



Pump Tubes – Polypropylene Series with SS316 Shaft



Ø6.7" [170 mm] 4.8" [122.3 mm] Consult Chart For Immersion Length Ø1.6" [41.3 mm] **STANDARD's Polypropylene** pump tube with SS316 shaft is engineered for transferring a variety of corrosive liquids. Robust Polypropylene and SS316 shaft ensures chemical resistance against light chemicals.

Common Applications

- Aluminium Hydroxide
- Citric Acid
- Etyhylene Glycol
- Ferric Nitrate
- Glycerin
- Sodium Sulfate

Technical Specifications

Wetted Parts Max. Viscosity	Polypropylene, Carbon, SS316 1500 cps (mPas) (SP-280P, SP-ENC, SPE-950) 750 cps (mPas) (SPE-450, SP-A2,SP-420EX) 450 cps (mPas) (SP-A1) 200 cps (mPas) (SPE-250B) 100 cps (mPas) (SPE-12/24V)
Discharge Options	1" (25 mm), ¾" (19 mm) Hose Barb
Pump Design	Seal-less / Centrifugal
Max. Specific Gravity	1.8 (with 825 watt or 950 watt motor)
Max. Temperature	55° C

	Part Number	Assembly	Immersion Length	Shaft	Impeller
~1	SP-PPS-27	Polypropylene	27" (700 mm)	Stainless Steel	High Volume
nj	SP-PPS-39	Polypropylene	39" (1000 mm)	Stainless Steel	High Volume
	SP-PPS-47	Polypropylene	47" (1200 mm)	Stainless Steel	High Volume
	SP-PPS-50	Polypropylene	50" (1270 mm)	Stainless Steel	High Volume
	SP-PPS-60	Polypropylene	60" (1500 mm)	Stainless Steel	High Volume
	SP-PPS-72	Polypropylene	72" (1800 mm)	Stainless Steel	High Volume
	SP-PPS-HH-27	Polypropylene	27" (700 mm)	Stainless Steel	High Pressure
	SP-PPS-HH-39	Polypropylene	39" (1000 mm)	Stainless Steel	High Pressure
	SP-PPS-HH-47	Polypropylene	47" (1200 mm)	Stainless Steel	High Pressure
	SP-PPS-HH-50	Polypropylene	50" (1270 mm)	Stainless Steel	High Pressure
	SP-PPS-HH-60	Polypropylene	60" (1500 mm)	Stainless Steel	High Pressure
	SP-PPS-HH-72	Polypropylene	72" (1800 mm)	Stainless Steel	High Pressure

Flow curves for these pumps, please see page 16.





STANDARD's Polypropylene pump tube is engineered for transferring a variety of corrosive liquids. Robust Polypropylene ensures chemical resistance against light to aggressive chemicals.

Common Applications

- Acetic Acid
- Alkalis

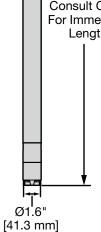
٠

- Ferric Chloride
- Hydrochloric (20%)
- Nitric Acid (20%)
- Sulfuric Acid

Technical Specifications

Wetted Parts Max. Viscosity	Polypropylene, Carbon, Hastelloy 1500 cps (mPas) (SP-280P, SP-ENC, SPE-950) 750 cps (mPas) (SPE-450, SP-A2, SP-420EX) 450 cps (mPas) (SP-A1) 200 cps (mPas) (SPE-250B), 100 cps (mPas) (SPE-12/24V)
Discharge Options	1" (25 mm), ¾" (19 mm) Hose Barb
Pump Design	Seal-less / Centrifugal
Max. Specific Gravity	1.8 (with 825 watt or 950 watt motor)
Max. Temperature	55°C

- -		Part Number	Assembly	Immersion Length	Shaft	Impeller
	↓ 4.8"	SP-PP-27	Polypropylene	27" (700 mm)	Hastelloy	High Volume
-^_ [^	4.8″ 122.3 mm] ↓	SP-PP-39	Polypropylene	39" (1000 mm)	Hastelloy	High Volume
┛	<u> </u>	SP-PP-47	Polypropylene	47" (1200 mm)	Hastelloy	High Volume
1		SP-PP-50	Polypropylene	50" (1270 mm)	Hastelloy	High Volume
		SP-PP-60	Polypropylene	60" (1500 mm)	Hastelloy	High Volume
		SP-PP-72	Polypropylene	72" (1800 mm)	Hastelloy	High Volume
		SP-PP-HH-27	Polypropylene	27" (700 mm)	Hastelloy	High Pressure
		SP-PP-HH-39	Polypropylene	39" (1000 mm)	Hastelloy	High Pressure
Consu	lt Chart	SP-PP-HH-47	Polypropylene	47" (1200 mm)	Hastelloy	High Pressure
	mersion	SP-PP-HH-50	Polypropylene	50" (1270 mm)	Hastelloy	High Pressure
Ler	ngth	SP-PP-HH-60	Polypropylene	60" (1500 mm)	Hastelloy	High Pressure
		SP-PP-HH-72	Polypropylene	72" (1800 mm)	Hastelloy	High Pressure



Flow curves for these pumps, please see page 16.



Pump Tubes – CPVC Series



STANDARD's CPVC pump tube is engineered for transferring corrosive chemicals commonly used in the Water Treatment Industry. Robust CPVC offers excellent durability and chemical resistance.

Common Applications

- Calcium Chloride
- Calcium Hydroxide
- Chlorinated Water
- Potassium Hydroxide
- Sodium Bromide
- Sodium Hypochlorite

Technical Specifications

Wetted Parts Max. Viscosity	CPVC, Carbon, Hastelloy 1500 cps (mPas) (SP-280P, SP-ENC, SPE-950) 750 cps (mPas) (SPE-450, SP-A2, SP-420EX) 450 cps (mPas) (SP-A1) 200 cps (mPas) (SPE-250B) 100 cps (mPas) (SPE-12/24V)
Discharge Options	1" (25 mm), ¾" (19 mm) Hose Barb
Pump Design	Seal-less / Centrifugal
Max. Specific Gravity Max. Temperature	1.8 (with 825 watt or 950 watt motor) 88°C

•	Part Number	Assembly	Immersion Length	Shaft	Impeller
4.8" 122.3 mm]	SP-CPVC-27	CPVC	27" (700 mm)	Hastelloy	High Volume
	SP-CPVC-39	CPVC	39" (1000 mm)	Hastelloy	High Volume
▲ ^V	SP-CPVC-47	CPVC	47" (1200 mm)	Hastelloy	High Volume
	SP-CPVC-50	CPVC	50" (1270 mm)	Hastelloy	High Volume
	SP-CPVC-60	CPVC	60" (1500 mm)	Hastelloy	High Volume
	SP-CPVC-72	CPVC	72" (1800 mm)	Hastelloy	High Volume
	SP-CPVC-HH-27	CPVC	27" (700 mm)	Hastelloy	High Pressure
	SP-CPVC-HH-39	CPVC	39" (1000 mm)	Hastelloy	High Pressure
 ult Chart	SP-CPVC-HH-47	CPVC	47" (1200 mm)	Hastelloy	High Pressure
 For Immersion Length	SP-CPVC-HH-50	CPVC	50" (1270 mm)	Hastelloy	High Pressure
l	SP-CPVC-HH-60	CPVC	60" (1500 mm)	Hastelloy	High Pressure
	SP-CPVC-HH-72	CPVC	72" (1800 mm)	Hastelloy	High Pressure

Flow curves for these pumps, please see page 16.



|| Ø1.6" [41.3 mm]

Pump Tubes – High Temperature Polypropylene Series



STANDARD's High Temperature Polypropylene (PHT) pump tube is engineered for transferring high temperature corrosive liquids. Robust Polypropylene ensures chemical resistance and excellent heat deflection properties against light to mildly aggressive chemicals.

Polypropylene, Carbon, Hastelloy

Common Applications

- Acetic Acid
- Alkalies
- Ferric Chloride
- Hydrochloric (20%)
- Nitric Acid (20%)
- Sulfuric Acid

Technical Specifications

Wetted Parts Max. Viscosity

Discharge Options Pump Design 1500 cps (mPas) (SP-280P, SP-ENC, SPE-950) 750 cps (mPas) (SPE-450, SP-A2, SP-420EX) 450 cps (mPas) (SP-A1) 200 cps (mPas) (SPE-250B) 100 cps (mPas) (SPE-12/24V) 1" (25 mm), ³/₄" (19 mm) Hose Barb Seal-less / Centrifugal 1.8 (with 825 watt or 950 watt motor) 80° C

Immersion Length

27" (700 mm)

39" (1000 mm)

47" (1200 mm)

50" (1270 mm)

60" (1500 mm)

72" (1800 mm)

27" (700 mm)

39" (1000 mm)

47" (1200 mm)

50" (1270 mm)

60" (1500 mm)

72" (1800 mm)

Shaft

Hastelloy

Hastelloy

Hastelloy

Hastelloy

Hastelloy

Hastelloy

Hastellov

Hastelloy

Hastelloy

Hastelloy

Hastelloy

Hastelloy

Impeller

High Volume

High Volume

High Volume

High Volume

High Volume

High Volume

High Pressure

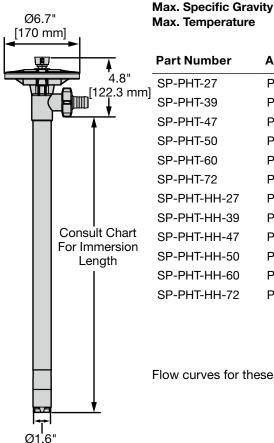
High Pressure

High Pressure

High Pressure

High Pressure

High Pressure



Flow curves for these pumps, please see page 16.

Assembly

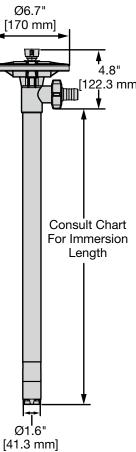
Polypropylene



[41.3 mm]

Pump Tubes – PVDF (Kynar®) Series





STANDARD's PVDF pump tube is engineered for transferring highly concentrated and aggressive liquids. Robust PVDF offers excellent durability and chemical resistance.

Common Applications

- Concentrated Nitric Acid ٠
- Hydrofluoric Acid
- Propionic Acid
- Searic Acid

Wetted Parts

Max. Viscosity

Pump Design

- Sodium Hypochlorite
- Sulfuric Acid-66 Baume

Technical Specifications

PVDF, Carbon, Hastelloy 1500 cps (mPas) (SP-280P, SP-ENC, SPE-950) 750 cps (mPas) (SPE-450, SP-A2, SP-420EX) 450 cps (mPas) (SP-A1) 200 cps (mPas) (SPE-250B) 100 cps (mPas) (SPE-12/24V) 1" (25 mm), 3/4" (19 mm) Hose Barb **Discharge Options** Seal-less / Centrifugal 1.8 (with 825 watt or 950 watt motor) 80° C

Max. Specific Gravity Max. Temperature

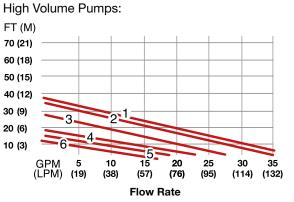
	00 0			
Part Number	Assembly	Immersion Length	Shaft	Impeller
SP-PVDF-27	PVDF	27" (700 mm)	Hastelloy	High Volume
SP-PVDF-39	PVDF	39" (1000 mm)	Hastelloy	High Volume
SP-PVDF-47	PVDF	47" (1200 mm)	Hastelloy	High Volume
SP-PVDF-50	PVDF	50" (1270 mm)	Hastelloy	High Volume
SP-PVDF-60	PVDF	60" (1500 mm)	Hastelloy	High Volume
SP-PVDF-72	PVDF	72" (1800 mm)	Hastelloy	High Volume
SP-PVDF-HH-27	PVDF	27" (700 mm)	Hastelloy	High Pressure
SP-PVDF-HH-39	PVDF	39" (1000 mm)	Hastelloy	High Pressure
SP-PVDF-HH-47	PVDF	47" (1200 mm)	Hastelloy	High Pressure
SP-PVDF-HH-50	PVDF	50" (1270 mm)	Hastelloy	High Pressure
SP-PVDF-HH-60	PVDF	60" (1500 mm)	Hastelloy	High Pressure
SP-PVDF-HH-72	PVDF	72" (1800 mm)	Hastelloy	High Pressure
	Part Number SP-PVDF-27 SP-PVDF-39 SP-PVDF-47 SP-PVDF-60 SP-PVDF-72 SP-PVDF-HH-27 SP-PVDF-HH-39 SP-PVDF-HH-47 SP-PVDF-HH-50 SP-PVDF-HH-60	Part NumberAssemblySP-PVDF-27PVDFSP-PVDF-39PVDFSP-PVDF-47PVDFSP-PVDF-50PVDFSP-PVDF-60PVDFSP-PVDF-72PVDFSP-PVDF-HH-27PVDFSP-PVDF-HH-39PVDFSP-PVDF-HH-39PVDFSP-PVDF-HH-47PVDFSP-PVDF-HH-50PVDFSP-PVDF-HH-60PVDF	Part NumberAssemblyImmersion LengthSP-PVDF-27PVDF27" (700 mm)SP-PVDF-39PVDF39" (1000 mm)SP-PVDF-47PVDF47" (1200 mm)SP-PVDF-50PVDF50" (1270 mm)SP-PVDF-60PVDF60" (1500 mm)SP-PVDF-72PVDF72" (1800 mm)SP-PVDF-HH-27PVDF27" (700 mm)SP-PVDF-HH-39PVDF39" (1000 mm)SP-PVDF-HH-39PVDF47" (1200 mm)SP-PVDF-HH-60PVDF60" (1500 mm)	Part NumberAssemblyImmersion LengthShaftSP-PVDF-27PVDF27" (700 mm)HastelloySP-PVDF-39PVDF39" (1000 mm)HastelloySP-PVDF-47PVDF47" (1200 mm)HastelloySP-PVDF-50PVDF50" (1270 mm)HastelloySP-PVDF-60PVDF60" (1500 mm)HastelloySP-PVDF-72PVDF72" (1800 mm)HastelloySP-PVDF-74PVDF27" (700 mm)HastelloySP-PVDF-HH-27PVDF39" (1000 mm)HastelloySP-PVDF-HH-39PVDF47" (1200 mm)HastelloySP-PVDF-HH-47PVDF47" (1200 mm)HastelloySP-PVDF-HH-60PVDF60" (1500 mm)Hastelloy

Flow curves for these pumps, please see page 16.



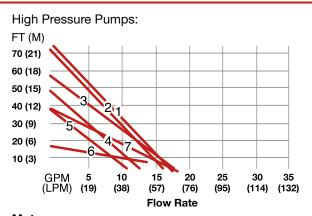
Performance Curves for Centrifugal Pumps

SP-PP, SP-PPS, SP-PHT, SP-CPVC & SP-PVDF



Motor:

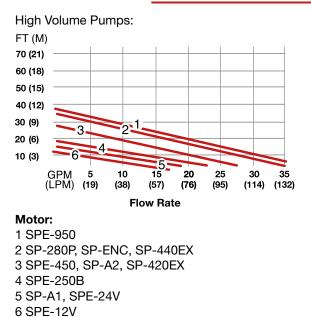
1 SPE-950 2 SP-280P, SP-ENC 3 SPE-450, SP-A2, SP-420EX 4 SPE-250B 5 SP-A1, SPE-24V 6 SPE-12V

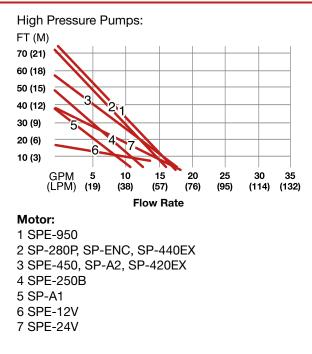


Motor:

1 SPE-950 2 SP-280P, SP-ENC 3 SPE-450, SP-A2, SP-420EX 4 SPE-250B 5 SP-A1 6 SPE-12V 7 SPE-24V *Note: Max. Specific Gravity is 1.8 when used in conjunction with 825 watt motor or 950 watt motor.

SP-AL, SP-SS, SP-6600/6700 Series, SP-7600/7700 Series





Performance measured by pumping clean water at 20°C.

Marning: When pumping flammable or combustible liquids pump tube must be used in conjunction with an explosion proof motor. *Note: Max. Specific Gravity is 1.8 when used in conjunction with 825 watt motor or 950 watt motor.



Pump Tubes – Stainless Steel Series



STANDARD's Stainless pump tube is engineered for transferring liquids in an ATEX environment. Robust Stainless Steel offers excellent performance, strength and durability.

Common Applications

- Flammable liquids with a flash point of min. 185°C
- Chemicals according to our resistance guide

Technical Specifications

Wetted Parts	SS316, Carbon, PTFE
Max. Viscosity	1500 cps (mPas) (SP-280P, SP-ENC, SPE-950, SP-440EX)
	750 cps (mPas) (SPE-450, SP-A2, SP-420EX)
	450 cps (mPas) (SP-A1)
	200 cps (mPas) (SPE-250B)
	100 cps (mPas) (SPE-12/24V)
Discharge Options	1" (25 mm) / ¾" (19 mm) Hose Barb
Pump Design	Seal-less / Centrifugal
Max. Specific Gravity	1.8 (with 825 watt or 950 watt motor)
Max. Temperature	80° C, AtEx: 40° C
Directive and Classification	AtEx 2014 / 24 / EU – EX II 2G c IIB T4

	Part Number	Assembly	Immersion Length	Shaft	Impeller
	SP-7600-27	Stainless 316	27" (700 mm)	Stainless 316	High Volume
	SP-7600-39	Stainless 316	39" (1000 mm)	Stainless 316	High Volume
	SP-7600-47	Stainless 316	47" (1200 mm)	Stainless 316	High Volume
,	SP-7600-60	Stainless 316	60" (1500 mm)	Stainless 316	High Volume
n]	SP-7600-72	Stainless 316	72" (1800 mm)	Stainless 316	High Volume
	SP-7700-27	Stainless 316	27" (700 mm)	Stainless 316	High Pressure
	SP-7700-39	Stainless 316	39" (1000 mm)	Stainless 316	High Pressure
	SP-7700-47	Stainless 316	47" (1200 mm)	Stainless 316	High Pressure
	SP-7700-60	Stainless 316	60" (1500 mm)	Stainless 316	High Pressure
	SP-7700-72	Stainless 316	72" (1800 mm)	Stainless 316	High Pressure

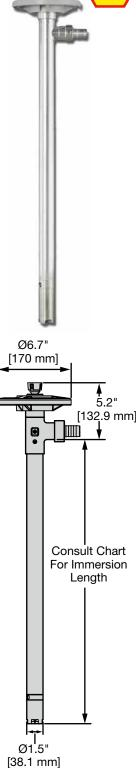
Consult Chart For Immersion Length

Flow curves for these pumps, please see page 16.



Ø1.5" [38.1 mm]

Pump Tubes – Aluminium Pump Series



STANDARD's Aluminium pump tube is engineered for transferring non-corrosive liquids such as Machining Lubricants, hydraulic fluid, motor oil, antifreeze and Light Oils. Robust Aluminium construction offers excellent strength and durability.

Common Applications

- Anti-Freeze
- Hydraulic Fluid
- Light Machining Oils
- Lubricating Oils
- Motor Oil (up to 30 Wt)

Technical Specifications


Wetted Parts Max. Viscosity	Aluminium, Carbon, PTFE & SS316 1500 cps (mPas) (SP-280P, SP-ENC, SPE-950, SP-440EX) 750 cps (mPas) (SPE-450, SP-A2,SP-420EX) 450 cps (mPas) (SPE-41) 200 cps (mPas) (SPE-250B)
Discharge Options Pump Design Max. Specific Gravity Max. Temperature Directive and Classification	100 cps (mPas) (SPE-12/24V) 1" (25 mm) / ¾" (19 mm) Hose Barb Seal-less / Centrifugal 1.8 (with 825 watt or 950 watt motor) 80°C, AtEx: 40°C AtEx 2014 / 24 / EU – EX II 2G c IIB T4

- .2"	Part Number	Assembly	Immersion Length	Shaft	Impeller
9 mm]	SP-6600-27	Aluminium	27" (700 mm)	Stainless 316	High Volume
-	SP-6600-39	Aluminium	39" (1000 mm)	Stainless 316	High Volume
	SP-6600-47	Aluminium	47" (1200 mm)	Stainless 316	High Volume
	SP-6600-60	Aluminium	60" (1500 mm)	Stainless 316	High Volume
	SP-6600-72	Aluminium	72" (1800 mm)	Stainless 316	High Volume
	SP-6700-27	Aluminium	27" (700 mm)	Stainless 316	High Pressure
	SP-6700-39	Aluminium	39" (1000 mm)	Stainless 316	High Pressure
hart	SP-6700-47	Aluminium	47" (1200 mm)	Stainless 316	High Pressure
rsion	SP-6700-60	Aluminium	60" (1500 mm)	Stainless 316	High Pressure
1	SP-6700-72	Aluminium	72" (1800 mm)	Stainless 316	High Pressure

Flow curves for these pumps, please see page 16.




Motor & Tube Assembly Details



SP-280 and SP-ENC

19

SP-MINI Series



Common Applications

- Acetic Acid (80%)
- Sodium Hydroxide (50%)
- Nitric Acid (10%)
- Hydrochloric Acid (100%)
- Sulfuric Acid (80%)
- Ferric Chloride (50%)

Technical Specifications

Discharge Option

Motor Drive Options Max. Viscosity Max. Discharge Pressure Max. Flow Rate Max. Temperature

Seal-less / Centrifugal 1/2" (12,7 mm) Hose Barb Polypropylene, Carbon Graphite, Hastelloy C-276 (SP-M-PP) PVDF, Carbon Graphite, Hastelloy C-276 (SP-M-PVDF) SPE-12V/24V Series, SPE-250B or SPE-450 Series 250 cps (mPas) (SPE-250B) **Motor Drives** 6.0 psi (0,41 bar) 20,8 lpm 55° C Intermittent

Part Number	Assembly	Immersion Length	Shaft
SP-M-PP-20	PP	20" (500 mm)	Hastelloy C-276
SP-M-PP-27	PP	27" (700 mm)	Hastelloy C-276
SP-M-PP-39	PP	39" (1000 mm)	Hastelloy C-276
SP-M-PVDF-20	PVDF	20" (500 mm)	Hastelloy C-276
SP-M-PVDF-27	PVDF	27" (700 mm)	Hastelloy C-276
SP-M-PVDF-39	PVDF	39" (1000 mm)	Hastelloy C-276



SPE-12V/24V Series



SPE-250B



SPE-450 Series

Note: Refer to page 9 for motor information



SPE Barrel Mixers

New high efficiency mixers for mixing directly in all types of barrels

- Made from high quality stainless steel, 1.4571
- Direct installation in standard barrels.
- Special high efficiency hinged propeller
- Additional support no vibrations

Technical Specifications

Part Number	SPE-M0060
Motor	0,37W
Power Supply	3x230/400V, 50Hz
Speed	900 r/min
Shaft Length	520 mm
Material in contact with liquid	
Drum Connection	2" male threads
Weight	13,5 kg
Mixing Element	Special two bladed,
	hinged propeller. Ø=100mm
Design Viscosity	500Cp
Part Number	SPE-M0200
Motor	0,75 kW
Power Supply	3x230/400V, 50Hz
Speed	1450 r/min
Shaft Length	850 mm
Material in contact with liquid	SS, 1.4571
Drum Connection	2" male threads
Weight	App. 18 kg
Mixing Element	Special two bladed,
-	hinged propeller. Ø=100mm
Design Viscosity	500Cp
	I way to be



Standard Pump Europe's hand pumps are engineered for transfering mainly oils from drums and storage tanks.

SPE OK 9B

Part Number

Common Applications

- Motor oil to SAE 80 Gearbox oil to SAE 80
 - Hydraulic oil to SAE 80

Technical Specifications

Wetted Parts Pump Design Flow Rate **Outlet Manifold Barrel Connection** G 2" **Suction Pipe Clasp for Padlock** Adjustable Drum Screw Connector

SPE OK 9B Steel, Steel galvanised, Brass, Zinc casting alloy, POM, Novotex, NBR, Ramilon, Lupolen (not media touched) Simple-acting reciprocating piston pump approx. 0,25 liter/stroke Drip tight outlet 840 mm



Common Applications

- Diesel •
- Petroleum
- Heating Oil EL/L
- Anti-freeze (undiluted)
- Fuels (AI-III)
- Low viscosity mineral oils

Technical Specifications

Part Number SPE K10 C Wetted Parts Steel, Steel galvanised, Brass, Zinc casting alloy, POM, Novotex, NBR, Ramilon, Lupolen (not media touched) Pump Design Simple-acting reciprocating piston pump approx. 0,25 liter/stroke Flow Rate **Outlet Manifold** Outlet clip for hose connection DN19 hose **Barrel Connection** M64 x 4 and G 2" 470 mm to 925 mm **Telescopic Suction Pipe** 1,5 m with outlet bend of galvanised steel **Outlet Hose** Directive and Classification AtEx - II 2/2G c IIA T3





Accessories For Centrifugal Pumps

Hand Nozzels



Part Number 9016 9016E		³ ⁄4" O.D. (19 mm) 3⁄4" O.D. (19 mm)		Seal Material Viton [®] EPDM
9071 9071E 9070 9070E	Polypropylene Polypropylene	³ ⁄ ₄ " O.D. (19 mm) ³ ⁄ ₄ " O.D. (19 mm) 1" O.D. (25 mm) 1" O.D. (25 mm)	Hose Barb Intake Hose Barb Intake Hose Barb Intake Hose Barb Intake	Viton® EPDM Viton® EPDM
9026	Stainless 316	1" O.D. (25 mm)	Hose Barb Intake	PTFE
9090 9090E 9091 9091E	PVDF PVDF PVDF PVDF	1" O.D. (25 mm) 1" O.D. (25 mm) ¾" O.D. (19 mm) ¾" O.D. (19 mm)		Viton® EPDM Viton® EPDM
9030	Aluminium	1" O.D. (25 mm)	Hose Barb Intake	Buna

Discharge Hoses

	Part Number LH-9032	Description Clear Braided PVC 1" I.D. x 1.25" O.D. (25 mm x 32 mm) Max. Temperature: 40°C Max. Operating Pressure: 10 bar / 20°C
	LH-9033	Clear Braided PVC ³ ⁄ ₄ " I.D. x 1" O.D. (19 mm x 25 mm) Max. Temperature: 40°C Max. Operating Pressure: 13 bar / 20°C
	LH-2536	NBR/Nitril, black 1" Hose for diesel and petrol Max. Temperature: 60°C Max. Operating Pressure: 20 bar / 20°C
Gptmit ENI2115 D/T - 16 BAR - UPE	9034M-A	Chemical and AtEx Hose Optimit hose 1" UHMW PE black conductive Suitable for AtEx Zones 0 and 1 1" I.D. x 1.47" O.D. (25 mm x 37 mm) Temperature: -25°C - +100°C depending on liquid Max. Operating Pressure: 16 bar Material of Construction: Ultra High Molecular Weight Polyethylene Note: Designed to be Used for Flammable / Combustible Liquids Please contact us for further details as to using it for chemicals. Datasheet on request.
	9034M-B	 Image: Second sec



 $\mathsf{Viton}^{\texttt{®}}$ is a registered trademark of DuPont Dow Elastomers.

Datasheet on request.



Part Number	Material	Description
9015	Polypropylene	2" O.D. (51 mm)
8802	Stainless 304 (for 6600 / 6700 &	2" O.D. (51 mm)
	7600 / 7700 Series)	
9002	Stainless 304 (for SS Series)	2" O.D. (51 mm)
9022	Stainless 304 (for AL Series)	2" O.D. (51 mm)

Fume Barriers



	Part Number	Material	Description	Seal Material
5	9018	Polypropylene	2" (51 mm)	EPDM Seal
	8804	Stainless 304 (for 6600 / 6700 & 7600 / 7700 Series)	2" (51 mm)	EPDM Seal
	9019	Stainless 304 (for SS Series)	2" (51 mm)	EDPM seal
	9024	Stainless 304 (for AL Series)	2" (51 mm)	EDPM seal



IBC Accessories

Part Number	Description	Dimensions
SPE-9020	Pump adaptor for IBC cap	Trisure x Ø 42 mm
SPE-9020A	Special cap	Ø150 mm
SPE-9020B	Special cap	Ø225 mm
SPE-9021A	Thread adaptor for IBC cap	Trisure x R2"

Suction Stainers

Part Number 9011	Material Polypropylene	Mesh Size .63" x .098" (16 x 2,5 mm)
7012	Stainless 316 (for 6600 / 6700 & 7600 / 7700 Series)	.58" x .051" (14,7 x 1,3 mm)
9012	Stainless 316 (for SS & AL Series)	.58" x .051" (14,7 x 1,3 mm)
9043	PVDF (Kynar®)	.63" x .098" (16 x 2,5 mm)



Quick Disconnect

Part Number	Material	Description
125A100C	Polypropylene	1.25" Thread x 1" Barb (32 mm x 25 mm)

Wall Bracket & Hand Clamp

Part Number 9006	Description Stainless Steel Wall Storage Bracket Designed for Pump Storage
9005	Stainless Steel 316 Engineered to Vertically Stabilize Pump



Heating Jackets (AtEx incl.) for 200 ltr. drums and 1000 ltr. IBC

Standard Pump Europe's heating jackets are the right solution for keeping media at the required temperature. They are made of water resistant materials and are IP 40 classified (IP54 on request). The heating jackets come with quick release buckles for easy installation and removal. All our heating jackets are supplied with 3 meters of braided power cable and fitted with a 0 to +90°C capillary thermostat. The heating jackets are suitable for metal, PP, PE drums and containers.



Héating jacket

High Temperature Heating Jacket for 200 ltr. drums

Part Number	SPE-0200-02
Power	230V AC – 1 x 1200 W
Dimensions	1990 x 800 mm
Temperature	0 – 200° C
Part Number	SPE-0200-LID (to be ordered seperately) Insulation lid for 200 ltr. drums



Heating jacket

Heating Jackets for 1000 ltr. IBCs

Part Number	SPE-1050-02
Heating Zones	2
Power	230V AC – 2 x 1000 W
Dimensions	4400 x 1000 mm
Temperature	0 – 90°C
Part Number	SPE-1050-03
Heating Zones	3
Power	230V AC – 3 x 1000 W
Dimensions	4400 x 1000 mm
Temperature	0 – 90°C
Part Number	SPE-1050-LID (to be ordered seperately) Insulation lid for IBC



Base heater for 200 ltr. drums

Part Number	SPE-0200-BASE
Diameter	550 mm
Thermostat	0 – 120° C
Power	230V – 900W



AtEx Heating Jackets for 200 ltr. drums and 1000 ltr. IBC

Standard Pump Europe's heating jackets for the AtEX are the right solution for heating and maintaining media at the required temperature. They are made of water resistant materials and are IP 65 classified. The AtEx heating jackets come with quick release buckles for easy installation and removal. The heating jackets are suitable for metal and PE drums and containers. Complete PTFE-(Teflon®) coating for maximum long-life cycle and highest reliability against acids, solvents etc.



AtEx Heating Jackets for 200 ltr. drums

Part Number	SPE-0200-EX
Power	230V AC – 1 x 1050 W
Heating Element	Self-limiting
Temperature Eange	To be specified
Dimensions	1990 x 800 mm
Part Number	SPE-0200-LIDEX (to be ordered seperately) Insulation lid for 200 ltr. drums

Heating jacket



Heating jacket

AtEx Heating Jackets for 1000 ltr. IBCs

Part Number	SPE-1000-EX
Heating Zones	2
Power	230V AC – 1 x 1500 W
Heating Element	Self-limiting
Temperature Range	To be specified
Dimensions	4400 x 1000 mm
Part Number	SPE-1000-LIDEX (to be ordered seperately) Insulation lid for IBC

Technical Specifications

Heating Element Self-limiting Ambient Temperature - 55°C - + 55°C (jackets for higher temperature on request)

Directive and Classification AtEx 2014 / 34 / EC – II 3G Ex e II T2 – T5



Progressive Cavity Pumps and Lifting Device Systems

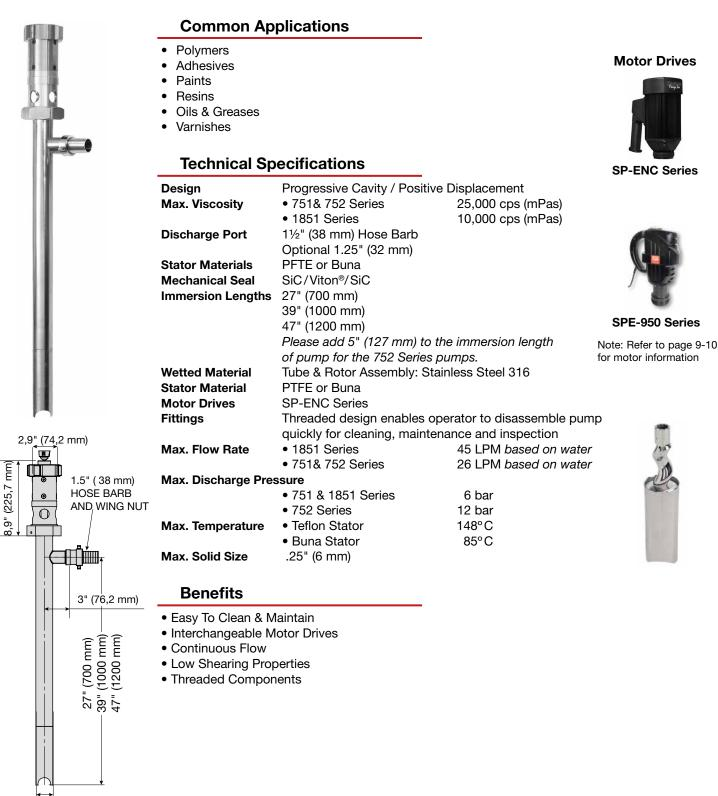




Lifting Device Systems – details please see page 31.

SP-700SR Progressive Cavity Series

STANDARD's 700SR Series pumps are engineered to transfer viscous materials from drums and ToteTanks[®]. The progressive cavity design delivers a continuous flow of material with little product degradation. Pumps are available with TEFC and Hazardous Duty motors. Maximum viscosity is 25,000 cps (mPas).



Ø 2" (50 mm)

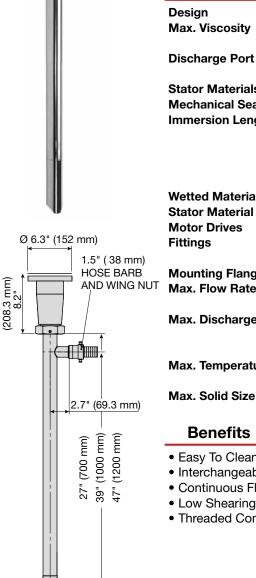
Note: This pump is intended for intermittent duty use only. $\mathsf{Viton}^{\texttt{®}}$ is a registered trademark of DuPont Dow Elastomers.

SP-700DD Progressive Cavity Series

STANDARD's 700DD Series pumps are engineered to transfer viscous materials from drums, Intermediate Bulk Containers (IBC) and large storage vessels. Utilizing the principle of positive displacement, these pumps deliver a continuous flow of material with little product degradation. Pumps are available with a TEFC electric or air powered motors. Maximum viscosity is 100,000 cps (mPas).



- Polymers
 - Adhesives
 - Paints
 - Resins
 - **Oils & Greases**
 - Varnishes



Technical Sp	ecifications			
Design	Progressive Cavity / Positi	ve Displacement		
Max. Viscosity	• 751& 752 Series	100,000 cps (mPas)		
	 1851 Series 	10,000 cps (mPas)		
Discharge Port	1½" (38 mm) Hose Barb			
	Optional 1.25" (32 mm)			
Stator Materials	PFTE or Buna			
Mechanical Seal	SiC/Viton [®] /SiC			
Immersion Lengths	27" (700 mm)			
	39" (1000 mm)			
	47" (1200 mm)			
	Please add 5" (127 mm) to	the immersion	Ν	
	length of pump for the 752		f	
Wetted Material	Tube & Rotor Assembly: S	tainless Steel 316		
Stator Material	PFTE or Buna			
Motor Drives	IEC & Pneumatic			
Fittings	Threaded design enables operator to disassemble pump			
	quickly for cleaning, maint	enance and inspection		
Mounting Flange	B14/C140-160			
Max. Flow Rate	 1851 Series 	45 LPM based on water		
	 751& 752 Series 	26 LPM based on water		
Max. Discharge Pres	sure			
	 751 & 1851 Series 	6 bar		
	752 Series	12 bar		
Max. Temperature	 Teflon Stator 	148°C		
	 Buna Stator 	85° C		



Benefits

- Easy To Clean & Maintain
- Interchangeable Motor Drives
- Continuous Flow
- Low Shearing Properties
- Threaded Components



Motor Drives



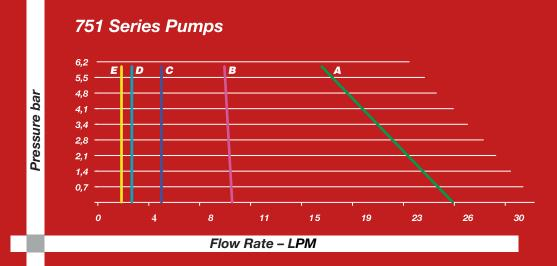
Pneumatic Note: Refer to page 32 for motor information



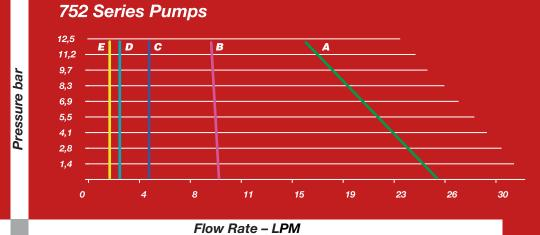
Ø 2.0" (50 mm)

.25" (6 mm)

Performance Curves



	Viscosity cps	Electric	Air
	(mPas)	HP (KW)	HP (KW)
Α	1	.75 (,55)	2 (1,5)
В	10,000	.75 (,55)	2 (1,5)
С	30,000	1 (,75)	4 (3)
D	60,000	1 (,75)	4 (3)
Е	100,000	1.5 (1,1)	5 (3,7)



	Viscosity cps	Electric	Air
	(mPas)	HP (KW)	HP (KW)
Α	1	.75 (,55)	2 (1,5)
В	10,000	.75 (,55)	2 (1,5)
С	30,000	1 (,75)	4 (3)
D	60,000	1 (,75)	4 (3)
E	100,000	1.5 (1,1)	5 (3,7)

1851 Series Pumps



	Viscosity cps	Electric	Air
	(mPas)	HP (KW)	HP (KW)
Α	1	.75 (,55)	2 (1,5)
В	10,000	.75 (,55)	2 (1,5)

Technical Notes

- Performance Curves are intended to be used as a guide only as individual results may vary.
- Pump Stator Elastomers (Teflon or Buna) may vary performance.
- Performance Curves were created using a 900 RPM motor. Reducing motor speed will decrease pump performance. Do NOT increase motor speed above 900 RPM's.
- Pump Curves were created with a Newtonian Polymer (Viscosity remains constant regardless
 of shear). Non-Newtonian materials (viscosity does not remain constant with shearing)
 may vary performance.



Lifting Device Systems for Drum Pumps and Motors



Device for lifting drum pumps with motors in and out of IBC containers or drums

Description Max. Lifting Weight Power Supply

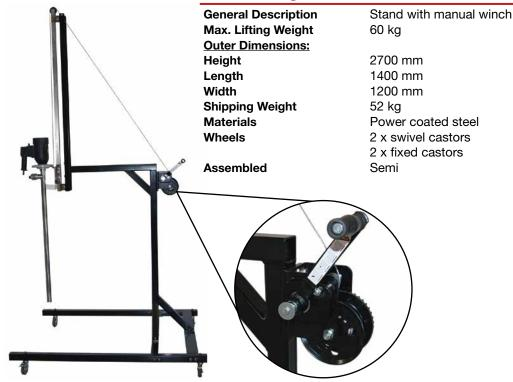
Outer Dimensions (mm): Outside Inside Heights Total Lift Total Height Stand with electric cable winch 90 kg 3 x 400V/50Hz with safety switch and low voltage relay automatic on/off at upper and lower end of lifting range other power supply, please contact your distributor

1010 mm x 1600 mm 850 mm (to fit to an IBC container) App. 2000 mm App. 1250 mm App. 3000 mm

Material/Construction: Anodized Extruded Aluminium Profile

Wheels Assembled 80 mm x 80 mm 2 x swivel castors, 2 x fixed castors Semi

Basic Lifting Device





Motors for SP-700DD Pumps



Electric Motor 190/380 // 230/460 / 3 / 50-60 Hz

Part Number	HP	kW	RPM	Enclosure	Frame	Flange
SP-502	0.75	0,55	750-900	TEFC (IP55)	90LC	B14/C140
SP-512	1.0	0,75	750-900	TEFC (IP55)	100LC	B14/C160
SP-522	1.5	1,1	750-900	TEFC (IP55)	100LC	B14/C160
0017	Moto	r wiring	for 230V/3/	′50-60 Hz		

Pneumatic Motor



Part Number	HP	kW	RPM	Air Consumption	Frame	Air Conn. Inch
SP-A4	2.0	1,5	300-900	80 CFM @ 100 psi 37 L/Sec @ 7 bar	IEC#72/D71	3/8"
SP-A6	4.0	3,0	300-900	130 CFM @ 100 psi 65 L/Sec @ 7 bar	IEC#72/D80	1⁄2"
SP-A8	5.0	3,7	300-900	170 CFM @ 100 psi 80 L/Sec @ 7 bar	IEC#72/D90	1⁄2"

Note: Optimal pneumatic motor speed is 900 RPM. Failure to comply may result in pump damage or premature failure.



Accessories for Progressive Cavity Pumps



INDUSTRIA

Discharge Hose Clamp

Part Number	Description
9038	Malleable Iron Two Bolt Clamp
	Gripping Ridges, Reinforced Lugs
	Hose Size from 1-48/64" to 2-3/64" (44,50 mm to 52 mm)
	Torque Value: 27 ft. lbs. (3,75 kg/m) for Proper Attachment

Discharge Hoses

9039 Part Number		Description Recommended For: High pressure hydraulic oil lines. Tube: Black, oil resistant synthetic rubber. (Nitrile). Reinforcement: One braid of high tensile steel wire. Cover: Black, oil and abrasion resistant synthetic rubber. Flame Resistance: Meets Flame Resistant Designation "GL" Germanischer Lloyd. Meets Flame Resistant Designation "U.S. MSHA" of the US Department of Labor, Mine Safety and Health Administration.				
	Nom. ID	Nom. OD	Bend Radius	Vacuum	Weight	Temp. Range
	DIN/in/Dash	mm	mm	in/mm	kg/m	°C
	40 /1.5 /-24	50,5	500	27/685,8	1,59	-34 to 104
	Max. Dynamic WF 725/50 psi/bar		Static WP 7 psi/bar		Min. Burst Pi 2900/200 psi	
	9034M-B3	Chemical, AtEx a 1½"I.D. x 2.01" (Max. Operating F Datasheet on reques	D.D. (38 x 51mm) Pressure: 16 bar	BfR		
	LH-9034	Max. Temperatur). (38 mm x 48 mm)			
Pump Hanger						
	Pump Hanger					
	Part Number 743		ovides a Convenien Pump to a Hoist Sy			

Quick Disconnect

	Part Number	Description
190	150DSS/150ESS	1.5" (38 mm), SS316 Cam Lever Couplings,
		Buna N Gaskets, Max. Pressure: 150 psi (10,2 bar).

METERING SYSTEMS

ELECTRIC AND AIR










Batch Control System - ELECTRIC (Low Viscosity)

STANDARD's Batch Control System (BCS) is engineered to control, measure and dispense preset volumes of liquid from drums, IBC's, plating tanks or any large storage vessel. The BCS can be used in an industry where batching, chemical packaging or dilution is required to be accurate and efficient. Simply dial in the desired volume, press ENTER and the BCS delivers a preset volume of liquid virtually hands-free.

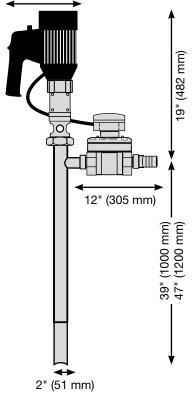


Batch Control System – ELECTRIC (High Viscosity)

STANDARD's Batch Control System (BCS) is engineered for high precision dosing and filling operations containing viscous materials. The Batch Control System is constructed with robust materials and a choice of motor drives, providing versatility and safety for the most challenging applications. Simply dial in desired volume, press ENTER, and the BCS delivers a preset volume of material virtually hands-free.



9" (228 mm)



Common Applications

- Oils
- Paints
- Petroleum Products
- Polymers
- Resins
- Varnishes (non-flammable)

Features

- 7 Pre-Set Batches
- Measures: Gallons, Liters, Cubic Meters
- Oval Gear Design
- Relay Output Signal
- Remote Start Capabilities
- Re-settable Totalizer
- User Friendly "In Field" Calibration

Technical Specifications

Wetted Parts	Sainless Steel 316 / PPS / Aluminum / PTFE
Motor Drive	SP-ENC Series (IP54)
Discharge Fitting	1½" (38 mm) Hose Barb
Mechanical Seal	SiC/Viton [®] /SiC
Pumping Principle	Progressive Cavity – Positive
	Displacement
Max. Discharge Pressure	87 psi (6 bar)
Flow Range	9,8 LPM – 45 LPM based on water
System Weight	20 Kg
Immersion Length	39" (1000 mm) or 47" (1200 mm)
Viscosity Range	<u>1-10,000 cps (mPas):</u>
	Part no. 7611 (230V) – 39" (1000 mm)
	Part no. 7621 (230V) – 47" (1200 mm)
	<u>10,000-25,000 cps (mPas):</u>
	Part no. 7615 (230V) – 39" (1000 mm)
	Part no. 7625 (230V) – 47" (1200 mm)
Metering Principle	Oval Gear
Accuracy	± 0.63% of Full Scale
	±1% of Reading
Max. Temperature	80°C
-	



industrial PUMP

Viton[®] is a registered trademark of DuPont Dow Elastomers.

STANDARD's Batch Control System (BCS) is engineered for high precision dosing and filling operations containing viscous materials. The Batch Control System is constructed with robust materials and a choice of motor drives, providing versatility and safety for the most challenging applications. Simply dial in desired volume, press ENTER, and the BCS delivers a preset volume of material virtually hands-free.



(190 mm)

15" (380 mm)

(278 mm) ^{___}

CONSULT IMMERSION LENGTH CHART

> 1.61" (41 mm)

Common Applications

- Chemical Delivery
- Chemistry For Plating Tanks
- Chemical Packaging
- Water Treatment Chemicals

Features

- 7 Pre-Set Batches
- Measures: Gallons, Liters, Cubic Meters
- PP & PVDF Materials of Construction
- Relay Output Signal
- Re-settable Totalizer
- Turbine Paddle Wheel Design
- User Friendly "In Field" Calibration

Technical Specifications

Motor Drive Discharge Fitting Mechanical Seal Pumping Principle Flow Range Immersion Length

Max. Viscosity Metering Principle Accuracy

Max. Temperature

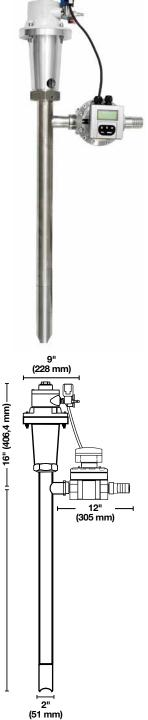
Power Supply

Air, 1/2 HP (370W) 1" (25 mm) Hose Barb SiC/Viton®/SiC Centrifugal / Seal-Less 15,2 LPM - 75,7 LPM based on water 27" (700 mm), 39" (1000 mm), 47" (1200 mm), 60" (1500 mm) or 72" (1800 mm) 300 cps (mPas) Turbine (Paddle Wheel) ± 0.61% of Full Scale ±1% of Reading Polypropylene 55°C PVDF 80°C 230V





STANDARD's Batch Control System (BCS) is engineered for high precision dosing and filling operations containing viscous duty materials. The Batch Control System is constructed with robust materials and a choice of motor drives, providing versatility and safety for the most challenging applications. Simply dial in desired volume, press ENTER, and the BCS delivers a preset volume of material virtually hands-free.



Common Applications

- Oils
- Paints
- Petroleum Products
- Polymers
- Resins
- Varnishes (non-flammable)

Features

- 7 Pre-Set Batches
- Measures: Gallons, Liters, Cubic Meters
- Oval Gear Design
- Relay Output Signal
- Remote Start capabilities
- Re-settable Totalizer
- User Friendly "In Field" Calibration

Technical Specifications

	Wetted Parts	SS316 / PPS / Aluminium / PTFE
	Motor Drive	Air, 2 HP (1,5 KW)
	Discharge Fitting	1½" (38 mm) Hose Barb
	Mechanical Seal	SiC/Viton [®] /SiC
	Pumping Principle	Progressive Cavity - Positive
		Displacement
	Flow Range	9,8 LPM – 45 LPM based on water
	Max. Discharge Pressure	6 bar
	Immersion Length	39" (1000 mm) or 47" (1200 mm)
	Viscosity Range	<u>1-10,000 cps (mPas):</u>
		Part no. 7631 – 39"
		Part no. 7641 – 47"
_		<u>10,000-25,000 cps (mPas):</u>
·		Part no. 7635 – 39"
		Part no. 7645 – 47"
	Metering Principle	Oval Gear 220V
	Accuracy	± 0.63% of Full Scale
	-	±1% of Reading
	Max. Temperature	80° C
	Power Supply	230V



Turbine Flow Meters

STANDARD's Flow Meters address a broad scope of applications ranging from inert solutions to aggressive chemicals. These meters utilize a proven paddle wheel design and are available in a variety of sizes and materials. Meters are available in three configurations: Kits for Drum Pumps, Barb Connections, or Permanent Installation.

Common Applications

- Adding Chemistry to Plating Tanks
- Adding Colors and Fragrances
- Blending Agricultural Products
- Chemical Packaging
- Continuous Flow Measurement
- Gravity Feed Applications From Tanks
- Pump Monitoring



CE

Features

- Battery Status Indicator
- EE Prom Electronics
- IP65 Enclosure
- Measures Flow Rate and Volume
- Re-settable Totalizer
- Two Line Alphanumeric Display Shows Flow Rate & Total Flow Together
- User Friendly "In Field" Calibration

Technical Specifications

Volume Flow Range	5 – 90 LPM
Nominal Width	1" external threat
Viscosity Range	0,8 – 40 mPas
Protection Category	IP 65
Operating Pressure	4 bar
Pulser Output	Optional, 25 Imp/l
Accuracy Uncalibrated*	± 2%
Accuracy Calibrated*	± 1%
Repeat Accuracy	± 0,5 %
Dimensions Approx.	90 x 130 x 61 mm
Weight Approx.	0,3 kg
Temperature Range	Operation: -10 °C - +5
	Storage: -20°C - +70°
Battery	Li-MO, Type CR ½ AA
	exchangeable

Part Number	Туре	Material*	Intake
SPE-FMT-PP	FMT II without pulse output	PP	Left
SPE-FMT-PPP	FMT II with pulse output	PP	Left
SPE-FMT-PVDF	FMT II without pulse output	PVDF	Left
SPE-FMT-PVDFP	FMT II with pulse output	PVDF	Left
SPE-FMT-CON	Connector kit for FMT II	PVDF	
SPE-FMT-CONP	Connector kit for FMT II	PP	

*Material of the measuring chamber, measuring chamber lid and the turbine.





Connector kit

Oval Gear Flow Meters

STANDARD's positive displacement flow meters are suitable for measuring a broad scope of materials ranging from water-like liquid to viscous materials. The meter utilizes proven oval gear technology to accurately measure flow rate and volume dispensed. The meter housing is available in Aluminum (with PPS gears) or Stainless Steel (with Stainless gears).



Common Applications

- Filling Applications
- Paints
- Polymers
- Pump Monitoring
- Resins
- Viscous Materials

Features

- EE Prom Electronics
- IP65 Enclosure
- Measures Flow Rate and Volume
- Re-Settable Totalizer
- Two Line Alphanumeric 12 Digit Display Shows Flow Rate & Total Flow Together
- User Friendly "In Field" Calibration

Technical Specifications

Available Sizes	½" (13 mm) – 2" (51 mm)		
Shaft	Stainless Steel 316		
O-Ring	NBR (Nitrile)		
Ports	FNPT Inlet and Outlet Connections		
Accuracy	± 0.63% of Full Scale		
	±1% of Reading		
Housing Materials	Aluminum (w/ PPS Gears) or Stainless Steel 316		
	(w/ Stainless Steel 316 Gears)		
Max. Viscosity	1,000,000 cps (mPas)		
Units of Measure	Gallons, Liters, Cubic Meters		
Max. Temperature	Aluminum 80°C		
	Stainless Steel 316 120°C		
Metering Principle	Oval Gear		
Max. Pressure	½" (13 mm) & 1" (25 mm): 800 psi (55 bar)		
	11/2" (38 mm) & 2" (51 mm): 260 psi (18 bar)		
Flow Range	¹ ⁄2" (13 mm): 1 LPM – 30 LPM		
	1" (25 mm): 6 LPM – 120 LPM		
	1½" (38 mm): 10 LPM – 250 LPM		
	2" (51 mm): 15 LPM – 350 LPM		





CE

PlusAir

PlusAir - the brand of air-operated double diaphragm (AODD) pumps

PlusAir is a product line of Standard Pump Europe and offers a wide range of AODD pumps for many different industries, e.g. Automotive, Chemicals, Paints, Inks or Wastewater to meet requirements in all industries.

PlusAir pumps are made by one of the world-wide leading pump manufacturers who has more than half a century of experience in developing and making AODD pumps.

PlusAir AODD pumps ranging from the light weight Polypropylene (1.3kg) version with a maximum capacity of 11.7 l/m to the stainless steel version weighing 104 kg with a maximum flow rate of 814 l/m.

PlusAir pumps are available in Polypropylene, Groundable Acetal, Aluminium, Stainless Steel, Cast Iron and PVDF.

AtEx certified pumps are available in many different sizes and many body and diaphragm materials.

www.standard-europe.eu

For further details please contact your local distributor or Standard Pump Europe, E-mail: info@standard-europe.eu



PA-25BPS-PP-FL



PA-20BSTU



PA-15FDT



Systems



Mobile unit

- 1x AODD pump fully resistant and configured for the chemical feed
- Filter regulator for adjustment of inlet pressure to the pump on the compressed air supply
- Mobile trolley CLM 250, Yellow
- Valves, fittings piping and hoses material PVC and PP or others on request
- Hoses with cam-lock for easy connection to the pump



Safety Cabinet for AODD

- 1xAODD pneumatic diaphragm pump fully corrosion resistant and configured for the chemical feed
- PE wall mounted cabinet with pump and extra options pre-assembled and tested
- Suspension fittings for hoses are included
- All options according to the chosen pump configuration and dimensions
- Extra options such as electric boxes, sump detector and instrumentation
- Drain valve for cabinet (delivered separately)



Process Unit

- Intermediate Bulk Container (IBC) Storage Unit
- Collection tray total volume corresponds to the volume of the receiver tank and the IBC (max total load 2000 kg) material PE-HD (black)
- Pedestal for one ICB and for improved emptying material PE-HD (black)
- Receiver tank with flat tank top and
 i) Outlet nozzle with dip pipe and DN15
 ii) Inlet nozzle (in cyl.) with ball valve and hose fitting
 iii) level pipe transparent (PVC) with magnetic float (PP)
 iv) Vent. nozzle DN 50 & insect grid v)Inspection hole
 vi) Reserve nozzle with screw connection DN25 material PE-HD
 (black)
- Connection set for IBC outlet ball valve DN25, 2m pvc hose d32, 2x VA-hose clamps, 1x elbow 90° with union nut and hose nozzle, 1x turned part
- Fittings and pipes: PVC, seals: EPDM or FPM





Drum Pump

Pure Pump

The sanitary line from Standard Pump Europe, is the perfect solution for all transportation of liquids and high viscosity ingredients in the food and pharmaceutical industry.

All pumps within our PURE PUMP series are available from local distributors all over Europe. Our distributors can help you answering technical question as well as support you in the correct pump selection for your application. Fast delivery time from the European warehouse in Denmark.

- Certificates
 - FDA
 - 3A
 - ATEX
- Surface: 32 Ra (µm)
- Tri-clamp connection. Optional hose connection
- Long lasting ball bearings
- Centrifugal pumps are designed without shaft seal – dry running and high back pressure allowed
- Impeller made from SS 316L
- Tri-clamp connections offers fast disassembly and cleaning

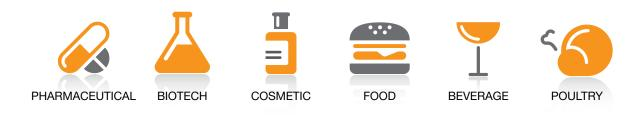


Drum pumps and AODD pumps for food-, pharmaceutical and cosmetic industry.

Sanitary AODD Pump



Standard Pump Europe offer pump solutions for almost all industries and applications





Additional Markets Served:









Pure Pump

Pure Pump

PlusAir AODD Pumps - The Sanitary Line - AODD Series Industrial and FDA compliant - DEF Pumps

AdBlue

Safety Comes Standard[™]



Rønnekrogen 2 3400 Hillerød Denmark

Tel +45 7023 2100 Fax +45 7023 5655

www.standard-europe.eu



1610 Satellite Blvd., Suite D Duluth, GA 30097 USA

Tel +1 770 307 1003 Fax +1 770 307 1009

www.standardpump.com

Distributed By:

Copyright © 2018 STANDARD PUMP, INC. and its licensors. All rights reserved.